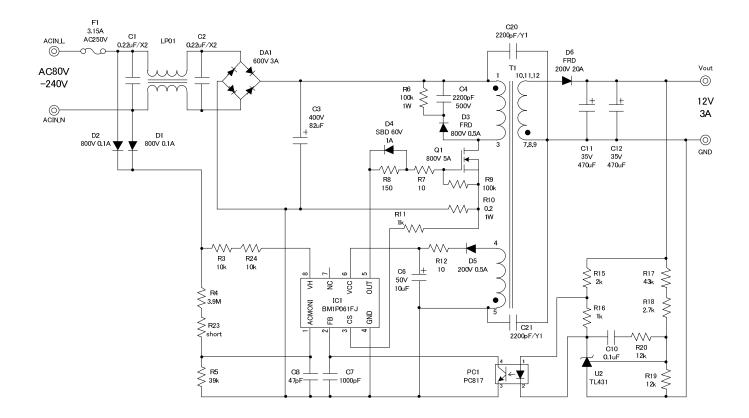


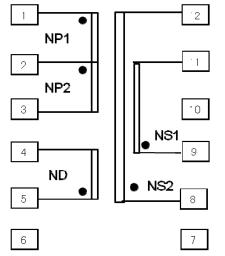
AC/DC Converter Controller Application Information

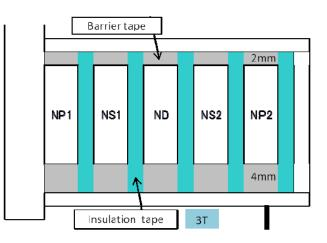
IC Product Name	BM1P061FJ			
Control Method	PWM			
Input	80 Vac to 240 Vac			
Output	12V 3A			
Туре	Isolation			
Document Number	W-I-1200300-0000-00			
Revision	001			

Reference Circuit



Transformer Specification





Core: JFE MB3 EER-28.5A or compatible Bobbin: JFE BER28.5SP12 Vertical/Terminal Pins 6-6(12pins) or compatible AL-Value: 149.4 nH/N²

	Inductan	ce(1-3pin):	0.239	mH±15%		_
	Coil	Terminal	Turns	Wire	Winding Method	
	NP1	' 1–2	20	2UEW 0.5	1 Layer 密	
	NSI	·9-11	8	2UEW 0.55 X 2	I Layer 密	
	ND	'5-4	10	2UEW 0.4	1 Layer 均等	
	NS2	' 8–12	8	2UEW 0.55 X 2	1 Layer 密	
	NP2	'2–3	20	2UEW 0.5	1 Layer 密	
耐	Ξ P−S	:AC3.OKVrms	1MIN. 2mA	A or AC3.6kVrms 1s	2mA 巻始め:パリアテープ固定	
PS-CORE:AC1.5KVrms 1MIN. 2mA or AC1.8kVrms 1s 2mA 巻終り:直角引き出し挟み込み処理						
IR	: P-S, PS-	CORE 100 MΩ	MIN. at D	C 500V	巻方向: 統一	

Bill of Materials

Item	Spec	Parts name	Maker
C1	0.1uF/X2	LE224	Okaya
C2	0.1uF/X2	LE224	Okaya
C3	82uF/400V		2
C4	2200pF/500V	CK45-R3AD222KYNS	TDK
C6	10uF/50V		
C7	1000pF/16V		
C8	47pF/16V		
C10	0.1uF/25V		
C11	Low-Z 470uF/35V		
C12	Low-Z 470uF/35V		
C20	2200pF/Y1	CS11-E2GA222MYNS	TDK
C21	2200pF/Y1	CS11-E2GA222MYNS	TDK
DA1	600V/3A	D3SBA60	Shindengen
D1	800V/0.1A	1N4007	
D2	800V/0.1A	1N4007	
D3	FRD 700V 0.5A	RFN1L7S	Rohm
D4	SBD/FRD 40V 1A	RB160L-60	Rohm
D5	200V 0.5A	RF05VA2S	Rohm
D6	FRD 200V 10A	RF2001T2D	Rohm
F1		3.15A/AC250V	
IC1		BM1P061FJ	Rohm
LP01			
Q1	800V 5A	R8005ANX	Rohm
R3	10kΩ	MCR18EZHJ103	Rohm
R24	10kΩ	MCR18EZHJ103	Rohm
R4	3.9ΜΩ	MCR10EZPJ395	Rohm
R23	short		
R5	39kΩ	MCR10EZPJ393	Rohm
R6	100kΩ/1W		
R7	10Ω	MCR18EZPJ100	Rohm
R8	150Ω	MCR10EZPJ151	Rohm
R9	100kΩ	MCR10EZPJ104	Rohm
R10	0.2Ω/1W	0.39//0.39=0.195Ω	
R11	1kΩ	MCR10EZPJ102	Rohm
R12	10Ω	MCR18EZHJ100	Rohm
R15	2kΩ	MCR10EZPJ202	Rohm
R16	1kΩ	MCR10EZPJ102	Rohm
R17	43kΩ	MCR10EZPJ433	Rohm
R18	2.7kΩ	MCR10EZPJ272	Rohm
R19	12kΩ	MCR10EZPJ123	Rohm
R20	12kΩ	MCR10EZPJ123	Rohm
T1	EERT28		Tomita
U2		TL431	
PC1		PC817	

Typical Characteristics

Vin:AC80V 50Hz

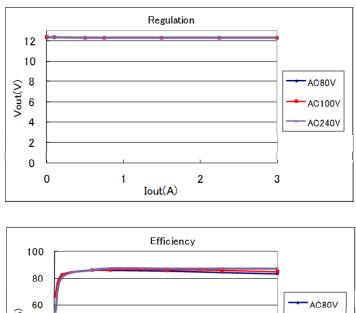
Iout(A)	Vout(V)	Pout(W)	Pin(W)	η (%)
0	12.30	0	0.034	I
0.01	12.30	0.123	0.185	66.7
0.1	12.30	1.230	1.497	82.2
0.5	12.30	6.149	7.159	85.9
0.75	12.30	9.223	10.75	85.8
1.5	12.29	18.44	21.63	85.3
2.25	12.29	27.66	32.87	84.1
3	12.29	36.87	44.41	83.0


Vin:AC100V 50Hz

lout(A)	Vout(V)	Pout(W)	Pin(W)	η (%)
0	12.30	0	0.035	1
0.01	12.30	0.123	0.185	66.4
0.1	12.30	1.230	1.496	82.2
0.5	12.30	6.150	7.169	85.8
0.75	12.30	9.225	10.72	86.1
1.5	12.30	18.45	21.41	86.2
2.25	12.29	27.66	32.40	85.4
3	12.29	36.87	43.58	84.6

Vin:AC240V 50Hz

lout(A)	Vout(V)	Pout(W)	Pin(W)	η (%)
0	12.30	0	0.082	-
0.01	12.30	0.123	0.225	54.7
0.1	12.30	1.230	1.531	80.3
0.5	12.30	6.150	7.145	86.1
0.75	12.30	9.224	10.58	87.2
1.5	12.30	18.44	21.19	87.0
2.25	12.29	27.66	31.76	87.1
3	12.29	36.88	42.42	86.9





Revision History

Date	Revision	Changes
20.Jan.2014	001	New Release

AC/DC Design Library Disclaimer

- 1. ROHM's site terms and conditions of use on our website shall apply to you and your utilization of this "AC/DC Design Library" ("Tools").
- 2. The Tools attempt to support users who develop products and/or components incorporating ROHM's products, but any information contained in this Tools, including, but not limited to, reference circuit, simulation result and bill of materials ("Information") is solely for the purpose of reference, not for the purpose of exemplification or recommendation. ROHM does not warrant that any Information will meet your input-output specifications, will be suitable for your application, or will operate as shown in the simulation in a real equipment used for particular purposes. ROHM ASSUMES NO LIABILITY FOR ANY DAMAGES WHATSOEVER ARIGING OUT OF THE TOOLS OR INFORMATION CONTAINED IN THE TOOLS. You are solely responsible for all respects of design, development and production for your own products, including but not limited to: designing a final products or components; verifying and testing such final products or components under actual operating conditions and applicable circumstances; determining the appropriateness of the use of Information in such final products or components; evaluating and determining the applicability of any Information.
- 3. The Tools and Information are provided for use AS-IS basis. ROHM SHALL NOT, EXPRESSLY OR IMPLIEDLY, MAKE ANY WARANNTY OF ANY KIND INCLUDING BUT NOT LIMITED TO WARRANTIES OF AVAILABILITY, FUNCTIONALITY, CORRECTNESS, MERCHANTABILITY, FITNESS FOR PARTICULAR PURPOSE.
- 4. While this Tools run a simulation or carry out an operation through public information and specifications, the Information may not be current at the time of simulation. ROHM does not warrant the nowness, accuracy and completeness of the Information.
- 5. All Information is for reference only. ROHM does not warrant that the Information will not infringe any intellectual property rights or any other rights of any third party. ROHM SHALL NOT BE IN ANY WAY RESPONSIBLE OR LIABLE FOR INFRINGEMENT OF ANT INTELLECTUAL PROPERTY RIGHTS OR OTHER DAMAGES ARISING FROM USE OF SUCH INFORMATION. No license, expressly or implied, is granted hereby under any intellectual property rights or other rights of ROHM or any third parties with respect to the Information.
- 6. Except for specific applications as expressly stated in ROHM's data sheet, ROHM's products described in Tools are designed and manufactured for application in ordinary electronic equipments (such as AV equipment, OA equipment, telecommunication equipment, home electronic appliances, amusement equipment, etc.). If you intend to use ROHM's products in devices requiring extremely high reliability (such as medical equipment^(Note 1)).

transport equipment, traffic equipment, aircraft/spacecraft, nuclear power controllers, fuel controllers, car equipment including car accessories, safety devices, etc.) and whose malfunction or failure may cause loss of human life, bodily injury or serious damage to property ("Specific Applications"), please consult with ROHM sales representative in advance.

UNLESS OTHERWISE AGREED IN WRITING BY ROHM IN ADVANCE, ROHM SHALL NOT BE IN ANY WAY RESPONSIBLE OR LIABLE FOR ANY DAMAGES, EXPENSES OR LOSSES INCURRED BY YOU OR THIRD PARTIES ARISING FROM THE USE OF ANY ROHM'S PRODUCTS OR INFORMATION FOR SPECIFIC APPLICATIONS.

(Note I) Medical Equipment Classification of the Specific Applications				
JAPAN	USA	EU	CHINA	
CLASSI	CLASSII	CLASS II b	CLASSⅢ	
CLASSIV	CLASSI	CLASSⅢ	CLASSI	

- (Note1) Medical Equipment Classification of the Specific Applications
- 7. Any system embedding electronic devices can fail or malfunction at a certain rate. Please be sure to implement, at your own responsibilities, adequate safety measures including but not limited to fail-safe design against the physical injury, damage to any property, to or for your products, components and applications.
- 8. In no event shall you use in any way whatsoever the products described in the Tools and the Information for any military purposes, including but not limited to, the development of mass-destruction weapons.
- ROHM reserves the right to modify, improve or otherwise change its products and/or Information in Tools, or to cease or terminate this web simulation services without prior written notice. Before purchasing or using ROHM's products, you must refer to and comply with the latest version of all related technical information for products.