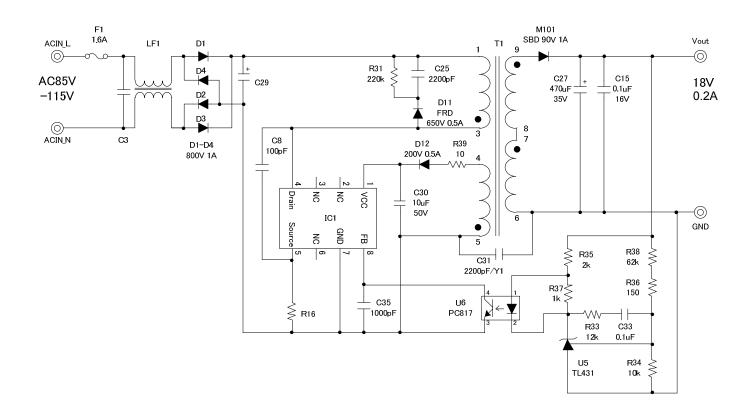


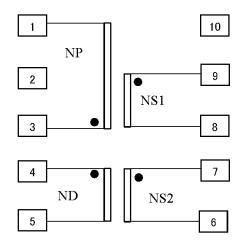
AC/DC Converter Controller Application Information

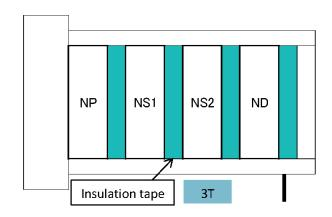
IC Product Name	BM2P094F		
Control Method	PWM		
Input	85 Vac to 115 Vac		
Output	18V 0.2A		
Туре	Isolation		
Document Number	1-I-1800020-0000-00		
Revision	001		

Reference Circuit



Transformer Specification





巻終り:直角引き出し挟み込み処理

Core: Tomita 2G8-EE13x12x6.3 or compatible

Bobbin: Tomita TBB347 Vertical/Terminal Pins 5-5(10pins) or compatible

AL-Value: 76.9 nH/N^2 Inductance(1-3pin): $1.300 \text{ mH} \pm 15\%$

1110000000				
Coil	Terminal	Turns	Wire	Winding Method
NP	' 3−1	130	2UEW 0.2	FIT(密)
NS1	'9 - 8	15	TEX-E 0.25	1 Layer FIT(密)
NS2	' 7−6	15	TEX-E 0.25	1 Layer FIT(密)
ND	'4 −5	25	2UEW 0.25	1 Layer FIT(密)

耐圧 P-S : AC3. OKVrms 1MIN. 2mA or AC3. 6kVrms 1s 2mA 巻始め:パリアテープ固定

PS-CORE: AC1. 5KVrms 1MIN. 2mA or AC1. 8kVrms 1s 2mA

IR: P-S, PS-CORE 100 MΩ MIN. at DC 500V 巻方向: 統一

Bill of Materials

Item	Spec	Parts name	Maker
C3	0.1uF/X2		
C8	100pF/650V		
C15	0.1uF/50V		
C25	2200pF/250V		
C27	470uF/35V Low-Z		
C29	10uF/250V		
C30	10uF/50V		
C31	2200pF/Y1		
C33	0.1uF/25V		
C35	1000pF/16V		
D1	400V/1A	1SR154-400	Rohm
D2	400V/1A	1SR154-400	Rohm
D3	400V/1A	1SR154-400	Rohm
D4	400V/1A	1SR154-400	Rohm
D11	FRD 700V/0.5A	RFN1L7S	Rohm
D12	200V/0.5A	RF05VA2S/RF05VAM2S	Rohm
F1	1.6A		
IC1		BM2P094F	Rohm
LF1	CMC		
M101	SBD 90V 1A	RB160L-90	Rohm
R16	1.2kΩ/2W		
R31	220kΩ/0.25W	MCR25 220kΩ	Rohm
R33	12kΩ	MCR03 12kΩ	Rohm
R34	10kΩ	MCR03 10kΩ	Rohm
R35	2kΩ	MCR03 2kΩ	Rohm
R36	150Ω	MCR03 150Ω	Rohm
R37	1kΩ	MCR03 1kΩ	Rohm
R38	62kΩ	MCR03 62kΩ	Rohm
R39	10Ω	MCR10 10Ω	Rohm
T1	EE13		
U5		TL431	
U6		PC817	

Revision History

Date	Revision	Changes
7.Mar.2014	001	New Release

AC/DC Design Library Disclaimer

- 1. ROHM's site terms and conditions of use on our website shall apply to you and your utilization of this "AC/DC Design Library" ("Tools").
- 2. The Tools attempt to support users who develop products and/or components incorporating ROHM's products, but any information contained in this Tools, including, but not limited to, reference circuit, simulation result and bill of materials ("Information") is solely for the purpose of reference, not for the purpose of exemplification or recommendation. ROHM does not warrant that any Information will meet your input-output specifications, will be suitable for your application, or will operate as shown in the simulation in a real equipment used for particular purposes. ROHM ASSUMES NO LIABILITY FOR ANY DAMAGES WHATSOEVER ARIGING OUT OF THE TOOLS OR INFORMATION CONTAINED IN THE TOOLS.

You are solely responsible for all respects of design, development and production for your own products, including but not limited to: designing a final products or components; verifying and testing such final products or components under actual operating conditions and applicable circumstances; determining the appropriateness of the use of Information in such final products or components; evaluating and determining the applicability of any Information.

- 3. The Tools and Information are provided for use AS-IS basis.

 ROHM SHALL NOT, EXPRESSLY OR IMPLIEDLY, MAKE ANY WARANNTY OF ANY KIND INCLUDING BUT NOT LIMITED TO WARRANTIES OF AVAILABILITY, FUNCTIONALITY, CORRECTNESS, MERCHANTABILITY, FITNESS FOR PARTICULAR PURPOSE.
- 4. While this Tools run a simulation or carry out an operation through public information and specifications, the Information may not be current at the time of simulation.
 ROHM does not warrant the nowness, accuracy and completeness of the Information.
- 5. All Information is for reference only. ROHM does not warrant that the Information will not infringe any intellectual property rights or any other rights of any third party.

 ROHM SHALL NOT BE IN ANY WAY RESPONSIBLE OR LIABLE FOR INFRINGEMENT OF ANT INTELLECTUAL PROPERTY RIGHTS OR OTHER DAMAGES ARISING FROM USE OF SUCH INFORMATION.

 No license, expressly or implied, is granted hereby under any intellectual property rights or other rights of ROHM or any third parties with respect to the Information.
- 6. Except for specific applications as expressly stated in ROHM's data sheet, ROHM's products described in Tools are designed and manufactured for application in ordinary electronic equipments (such as AV equipment, OA equipment, telecommunication equipment, home electronic appliances, amusement equipment, etc.).
 If you intend to use ROHM's products in devices requiring extremely high reliability (such as medical equipment (Note 1), transport equipment, traffic equipment, aircraft/spacecraft, nuclear power controllers, fuel controllers, car equipment including car accessories, safety devices, etc.) and whose malfunction or failure may cause loss of human life, bodily injury or serious damage to property ("Specific Applications"), please consult with ROHM sales representative in advance.

UNLESS OTHERWISE AGREED IN WRITING BY ROHM IN ADVANCE, ROHM SHALL NOT BE IN ANY WAY RESPONSIBLE OR LIABLE FOR ANY DAMAGES, EXPENSES OR LOSSES INCURRED BY YOU OR THIRD PARTIES ARISING FROM THE USE OF ANY ROHM'S PRODUCTS OR INFORMATION FOR SPECIFIC APPLICATIONS.

(Note1) Medical Equipment Classification of the Specific Applications

	toto 1/ modica: Equipment Glacomodicin of the opcomo reprisations				
	JAPAN	USA	EU	CHINA	
Γ	CLASSⅢ	CLASSIII	CLASS II b	CLASSⅢ	
Ī	CLASSIV		CLASSⅢ	CLASSIII	

- 7. Any system embedding electronic devices can fail or malfunction at a certain rate.

 Please be sure to implement, at your own responsibilities, adequate safety measures including but not limited to fail-safe design against the physical injury, damage to any property, to or for your products, components and applications.
- 8. In no event shall you use in any way whatsoever the products described in the Tools and the Information for any military purposes, including but not limited to, the development of mass-destruction weapons.
- ROHM reserves the right to modify, improve or otherwise change its products and/or Information in Tools, or to cease
 or terminate this web simulation services without prior written notice.
 Before purchasing or using ROHM's products, you must refer to and comply with the latest version of all related
 technical information for products.